



2

Register to get savings card \$50 off first prescription \$25 off next 3 prescriptions Prescribing Information ▼ miflexpen (Espanol)



About Testimonials Coverage & Savings Getting Started FAQs Drive the Switch

Save

\$125



FlexPen Pre-filled Insulin Delivery Device

- Discreet
- Fits active routines
- Easy care & storage
- Available in 3 insulins



Learn about Levemir FlexPen

Learn about Novolog FlexPen

Learn about Novolog Mix FlexPen



New to insulin messaging

Lorem ipsum dolor sit amet, consectetuer. Suspendisse tristique. Cras et sem at odio porttitor mattis. Duis sagittis auctor eros.

Learn more

90% of Health Care Plans and Medicare cover FlexPen

See if you're covered

Vial & syringe messaging

Cras lectus. Sed imperdiet placerat est. Etiam accumsan felis eget ligula. Proin auctor, nibh sed volutpat pellentesque.

Learn more

1) Logo & Tagline

The logo and tagline for FlexPen (not for Novo Nordisk). This is the brand identity for FlexPen. It is imperative that the site is recognized as the FlexPen site and not confuse visitors that it is the site for something called Novo Nordisk. (Clicking on logo from any page) leads to home page.)

2) Savings Offer

Savings offer is persistent in the header so it is viewable from every page. Sample copy is shown here but recommend keeping copy brief and highlighting the benefits of the offer. Links to the Savings page.

3) Utility Navigation

- a) Links to Prescribing Information. On rollover, a cascading menu is revealed for the visitor to choose the insulin brand for which they desire the prescribing information.
- b) miflexpen links to http://miflexpen.com/ on click and opens in a new window/tab.
- c) the Novo Nordisk logo can be placed here
- d) A robust search mechanism should be put in place

4) Primary Navigation

On rollover and click the style changes to indicate the chosen item. On click the style remains until another choice is made.

5) Interactive Hero Shot of Pen

A larger version of the animated, interactive image of the FlexPen. Image should be insulin agnostic both in the label and the coloring. Text on the interactive features spots should be larger and darker than on the current site.

Copy is just placeholder copy but is shown to illustrate the type of information that should be present: an effective heading that encapsulates the product, a list of the primary benefits, and links to learn more about each of the pen versions.

- Learn more about Levemir FlexPen links to the Insulins page with the Levemir content "open".
- Learn more about Novolog FlexPen links to the Insulins page with the Novolog content "open".
- Learn more about Novolog Mix FlexPen links to the Insulins page with the Novolog Mix content "open".

6) Segmentation Messaging Modules

Areas for each segmentation message and other CTAs. They can be swapped in and out as needed.

At launch the following modules that are anticipated to occupy the home page are:

- New to insulin messaging. Learn more links to About overview page
- Vial and syringe messaging. Learn more links to About overview page
- 90% of Health Care...See If You're Covered links to the Coverage Lookup page.

For Pages:

0.0 Home

FlexPen®

Insulin delivery that goes with you

Save \$125

Register to get savings card \$50 off first prescription \$25 off next 3 prescriptions Prescribing Information ▼ miflexpen (Espanol)



Text Size ⊕ ⊖

About Testimonials Coverage & Savings Getting Started FAQs Drive the Switch

Indications and usage for Levemir® (insulin detemir [rDNA origin] injection)

Levemir® is a man-made long-acting insulin that is used to control high blood sugar in adults and children with diabetes mellitus.

Important safety information

Do not take Levemir® if your blood sugar is too low (hypoglycemia) or if you are allergic to anything in Levemir®. If you take too much Levemir® your blood sugar may fall too low.

Check your blood sugar levels. Ask your health care provider what your blood sugars should be and when you should check your blood sugar levels. Alcohol, including beer and wine, may affect your blood sugar when you take Levemir®.

Do not change the type of insulin you use unless told to do so by your health care provider. The amount of insulin you take as well as the best time for you to take your insulin may need to change if you take a different type of insulin.

Never mix Levemir® with other insulin products or use in an insulin pump.

Needles and Levemir® FlexPen® must not be shared.

Tell your health care provider about all medicines you take and all of your medical conditions, including if you are pregnant or breastfeeding. Your Levemir® dose may change if you take other medicines.

The most common side effect of Levemir®, is low blood sugar (hypoglycemia). Other possible side effects include reactions at the injection site (like redness, swelling, and itching) and allergic reactions. Get medical help right away if you experience signs of serious allergic reaction such as body rash, trouble with your breathing, fast heartbeat, or sweating. Ask your doctor or pharmacist for further information.

For more information, please see Levemir® complete **Prescribing Information**.



If you do not have Adobe® Reader® you can **get it here**.

1) Indications, ISIs & Other Required Information

The indications and Important Safety Information will appear just below the content on every page.

Items shown herein are only a portion of the content. Developed pages will need to include the Indications and ISI for all 3 brands (font sizes must remain as currently presented on the site) followed by the other required information.

Note regarding feedback. Since a tabbed approach to Indictions and ISIs was feared to bump with regulatory, we looked at displaying these in 3 columns. However, each of these is a different length which brakes the page flow, creates weird white space segments, and therefore, does not always show the remaining required information and the footer directly below the shorter length ISIs.

Thus, we recommend keeping the 3 Indications and ISIs as they are currently represented on the site (one after the other) followed by the remaining required information.

For Pages:

All pages

FlexPen®

Insulin delivery that goes with you

Save \$125

Register to get savings card \$50 off first prescription \$25 off next 3 prescriptions

Prescribing Information ▼ miflexpen (Espanol)



1) Footer

Contains:

window/tab.

window/tab.

window/tab.

The footer will be persistent after the ISI and other required

individual insulin panels and specific testimonials.

a) All page links and links to specific content portions such as the

b) Disclaimer links to: http://www.novonordisk-us.com/documents/

article_page/document/disclaimer.asp#legal and opens in a new

c) Privacy links to: http://www.novonordisk-us.com/documents/ article_page/document/disclaimer.asp#Privacy and opens in a new

d) Contact Us links to: http://www.novonordisk-us.com/documents/ form_editor/document/ContactUs.asp and opens in a new window/

e) Site Map links to a page with the site map and opens in the same

e) The 3 insulin brand logos and copyright information.

Search

Coverage & Savings **Getting Started Testimonials** Drive the Switch **About** FAQs

You are encouraged to report negative side effects of prescription drugs to the FDA. Visit www.fda.gov/medwatch or call 1-800-FDA-1088.



If you need assistance with prescription drug costs, help may be available. Visit **pparx.org** or call 1-888-4PPA-NOW.

_					
Δ	h	O	п	•	

Insulins

Demo: Levemir FlexPen Demo: Novolog FlexPen Demo: Novolog Mix FlexPen

NovoTwist Needles

Care & Storage

Testimonials

Dr. Glen Rosen Don't Miss Life's Moments Discreet Delivery 1

When Your Need It Discreet Delivery 2

One Less Thing Charlie Kimball, Racer **Coverage & Savings**

Coverage Lookup

Getting Started

Doctor Discussion Guide

Savings Offer

FAQs

Charlie Kimball

Drive the Switch

Pledge Now

Pledge in Person

Pledge in Person Photos

Disclaimer Privacy Contact Us Site Map







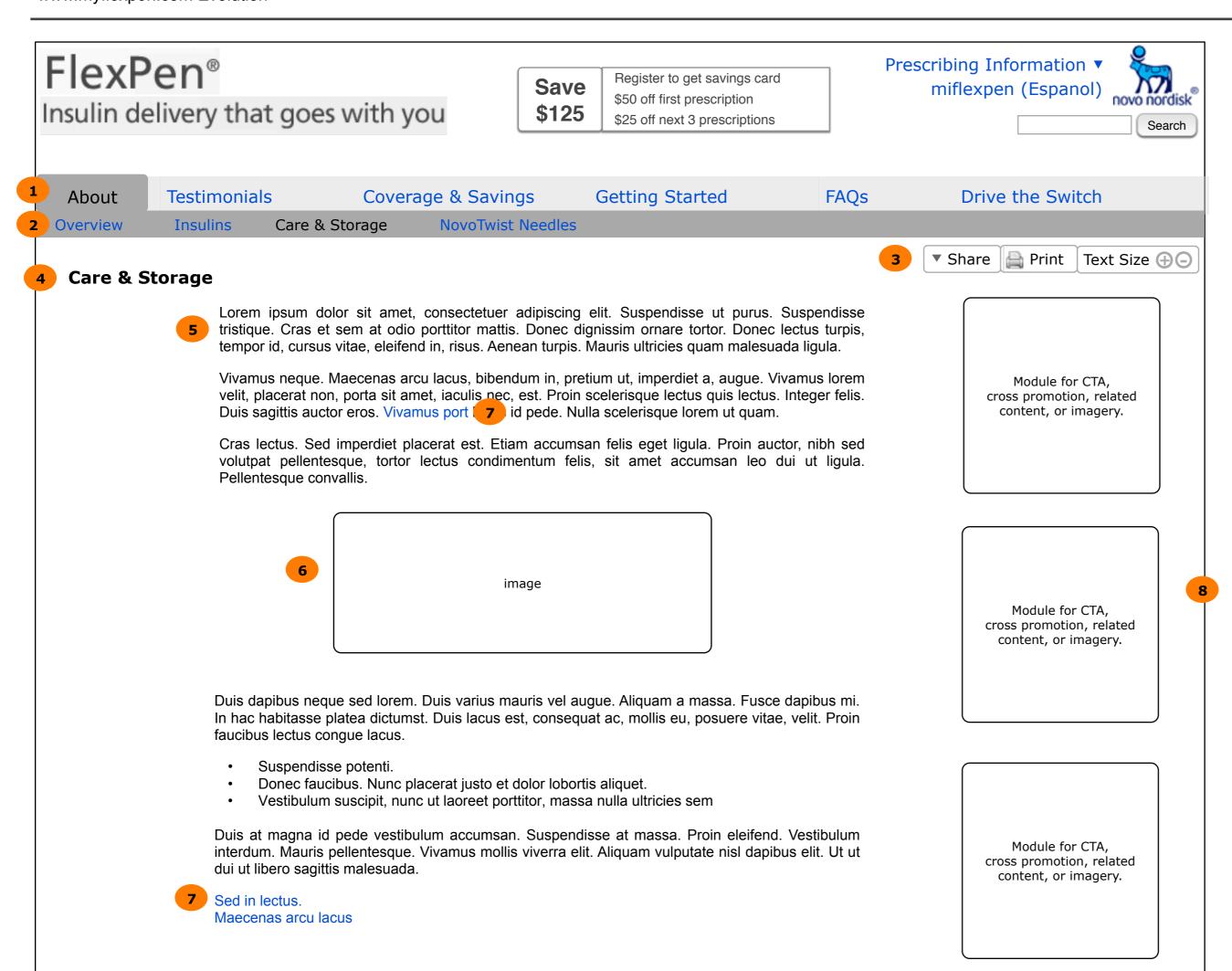
For Pages:

All pages

FlexPen®, Levemir®, NovoLog®, and NovoTwist® are registered trademarks of Novo Nordisk A/S. © 2011 Novo Nordisk 0711-00003796-1 August 2011

Simple Content Page Template

www.myflexpen.com Evolution



1) Primary Navigation With Style Change

There should be a persistent style change when a primary navigation item is selected.

2) Secondary Navigation & Style Change for Active Item

Once a primary navigation item is selected, the secondary navigation for that item appears, **remains persistent**, and a style change appears for the selected secondary item.

If there are no secondary items in a given section, the design element should still appear for visual consistency.

3) Sub Header Utilities

This set of page utilities will be persistent on every page except the home page. This area contains:

- a) The "Share" widget which is the customary and recognizable widget from "Add This". See http://www.addthis.com/features#.TsT4z2DtEwh for more information.
- b) Print which invokes the OS print function
- b) Text re=sizing. On click of + and the text size changes accordingly.

4) Page Title (Sample)

Title of the page and as such, should exactly match the menu item label. It is not a creative heading. Those can fall within the body of the page.

Be sure not to use the link color for page title or headings. It is confusing to visitors.

5) Body copy

6) Imagery

This sample shows one image but there can be any number of images on each page. Appropriate imagery is dependent on page content, creative concept, and available image assets.

7) Contextual Links

Contextual links that encourage visitors to explore other pages will exist within copy as needed and appropriate to the content, and to the page linking strategies.

8) Modules

Modules are used to strategically showcase CTAs in context to certain content and can be swapped in and out as needed. Entire module area can also be removed when page content requires the space.

Note: Feedback cited a concern that these areas would be perceived ad ads. This is unlikely as these areas will be designed in harmony with the site look & feel.

Modules are a well-established method of bolstering text links and encouraging visitors to explore other pages.

For Pages:

1.0 About 1.2 Care and...
3.0 Coverage... 4.0 Getting...

1.3 NovoTwist..

6.1 Charlie... 6.2 Pledge in...

6.0 Drive the...



Care & Storage

Save \$125

Register to get savings card \$50 off first prescription \$25 off next 3 prescriptions

Prescribing Information ▼ miflexpen (Espanol)



About

Overview

Testimonials

Insulins

Coverage & Savings

NovoTwist Needles

Getting Started

FAQs

Drive the Switch

▼ Share Print | Text Size ⊕ 🕒

Insulins

Vivamus neque. Maecenas arcu lacus, bibendum in, pretium ut, imperdiet a, augue. Vivamus lorem velit, placerat non, porta sit amet, iaculis nec, est. Proin scelerisque lectus quis lectus. Integer felis. Duis sagittis auctor eros. Vivamus port lacus id pede. Nulla scelerisque lorem ut quam.

Cras lectus. Sed imperdiet placerat est. Etiam accumsan felis eget ligula. Proin auctor, nibh sed volutpat pellentesque, tortor lectus condimentum felis, sit amet accumsan leo dui ut ligula. Pellentesque convallis.

Select an insulin and learn more about the FlexPen for that insulin brand.

Levemir

A long-acting insulin that provides up to 24 hours of blood sugar control.

Levemir FlexPen



Learn More

NovoLog

A rapid-acting insulin that should be taken 5 to 10 minutes before a meal.

NovoLog FlexPen



Learn More

Novolog Mix

One insulin that offers two different kinds of blood sugar control in one shot.

Novolog Mix FlexPen



Learn More

1) Introductory copy

Introduction copy about the insulins available in the pen and encouraging further exploration into FlexPens with specific insulins.

2) Specific FlexPens

Showcasing all 3 FlexPen versions as a default satisfies the use case for any visitor coming to the page that is completely new to the product genre or that does not have an Rx for a specific insulin or a specific FlexPen.

Each area for contains:

- Coloring to match the branded pen
- The primary selling point of the insulin brand
- An image of the pen
- A Learn More button

On click of any of the Learn More buttons, information about that FlexPen version is revealed. See following pages.

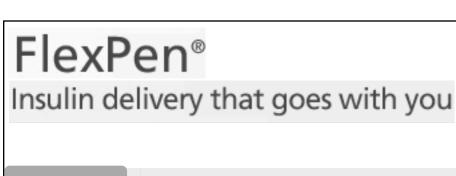
For Pages:

1.1. Insulins

Insulins (Levemir FlexPen Revealed)

Care & Storage

www.myflexpen.com Evolution



Save \$125

Register to get savings card \$50 off first prescription \$25 off next 3 prescriptions

Prescribing Information ▼ miflexpen (Espanol)



About Overview **Testimonials**

Insulins

Coverage & Savings

NovoTwist Needles

Getting Started

FAQs

Drive the Switch

▼ Share Print Text Size ⊕ ⊝

Insulins

Vivamus neque. Maecenas arcu lacus, bibendum in, pretium ut, imperdiet a, augue. Vivamus lorem velit, placerat non, porta sit amet, iaculis nec, est. Proin scelerisque lectus quis lectus. Integer felis. Duis sagittis auctor eros. Vivamus port lacus id pede. Nulla scelerisque lorem ut quam.

Cras lectus. Sed imperdiet placerat est. Etiam accumsan felis eget ligula. Proin auctor, nibh sed volutpat pellentesque, tortor lectus condimentum felis, sit amet accumsan leo dui ut ligula. Pellentesque convallis.

Select an insulin and learn more about the FlexPen for that insulin brand.



Levemir

NovoLog

Novolog Mix




A long-acting insulin that provides up to 24 hours of blood sugar control.











Demos

How Levemir® can help you get to goal.

Lorem ipsum dolor sit amet, consectetuer adipiscing elit. Suspendisse ut purus. Suspendisse tristique. Cras et sem at odio porttitor mattis.

Donec dignissim ornare tortor. Donec lectus turpis, tempor id, cursus vitae, eleifend in, risus. Aenean turpis. Mauris ultricies quam malesuada ligula.

Risks and side effects

Duis dapibus neque sed lorem. Duis varius mauris vel augue. Aliquam a massa. Fusce dapibus mi. In hac habitasse plateadictumst. Duis lacus est, consequat ac, mollis eu, posuere vitae, velit. Proin faucibus lectus congue lacus.

- Suspendisse potenti.
- Donec faucibus. Nunc placerat justo et dolor lobortis aliquet.
- Vestibulum suscipit, nunc ut laoreet porttitor, massa nulla ultricies sem



Does my plan cover this?

Savings

Novo Twist Needles

Care & Storage

Prescribing Information

Levemir website

Revealed Spaces

On click of each Learn More button more information about the branded FlexPen is revealed.

Having such a mechanism satisfies the use case for visitors who have landed on the page from a banner ad or any means that has insulin-specific messaging.

1) Specific Pen Carry Over Information

The name, primary selling point of the insulin brand and the pen remains in the revealed spcae.

Banner ads will be able to drive to this page with the appropriate pen's information automatically revealed.

2) Demo Thumbnail & Text Link

On click of either the thumbnail or the link opens the demo overlay. See following pages.

3) Body Copy

Descriptions, risk & side effects or other appropriate insulin brand.

4) Related Links

Descriptions, risk & side effects or other appropriate insulin brand. Copywriting team may recommend additional links.

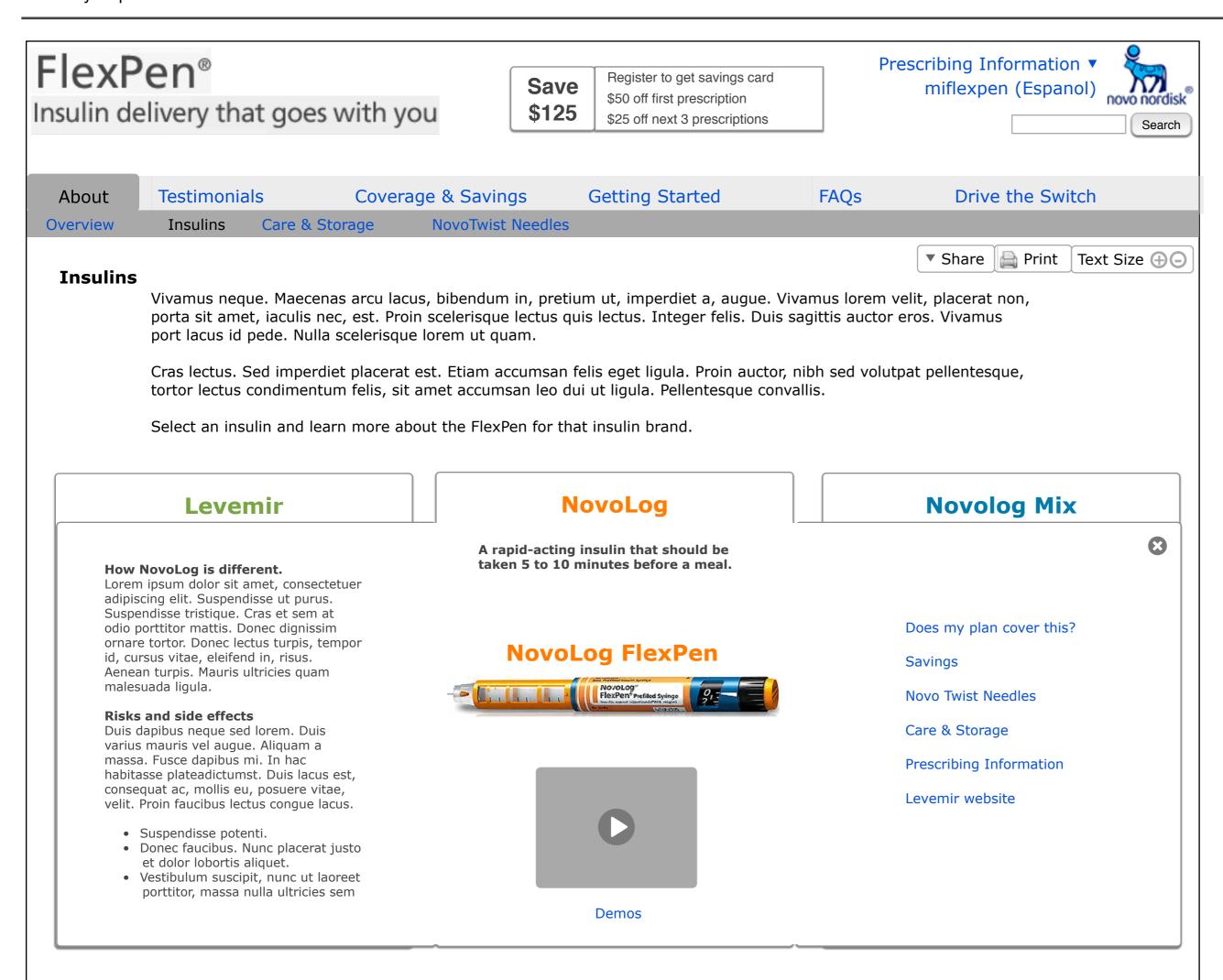
- Link to the Coverage Lookup page
- Link to the Savings page
- Link to the Novo Twist Needles page
- Link to invoke the prescribing information PDF for the specific insulin brand
- Off-site link to the insulin brand's website

On click of X in upper right of revealed space (or above the tabs) closes the panel and page appears in the default view.

On click of any tab opens the reveled space for that insulin brand, effectively closing the revealed space for an insulin brand that may have been previously chosen.

For Pages:

1.1. Insulins



For Pages:

1.1. Insulins



Save \$125 Register to get savings card \$50 off first prescription \$25 off next 3 prescriptions Prescribing Information ▼ miflexpen (Espanol)



About

Testimonials

Coverage & Savings

Getting Started

FAQs

Drive the Switch

▼ Share Print Text Size ⊕ ⊝

Overview

Insulins

Care & Storage

NovoTwist Needles

Insulins

Vivamus neque. Maecenas arcu lacus, bibendum in, pretium ut, imperdiet a, augue. Vivamus lorem velit, placerat non, porta sit amet, iaculis nec, est. Proin scelerisque lectus quis lectus. Integer felis. Duis sagittis auctor eros. Vivamus port lacus id pede. Nulla scelerisque lorem ut quam.

Cras lectus. Sed imperdiet placerat est. Etiam accumsan felis eget ligula. Proin auctor, nibh sed volutpat pellentesque, tortor lectus condimentum felis, sit amet accumsan leo dui ut ligula. Pellentesque convallis.

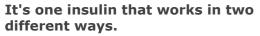
Select an insulin and learn more about the FlexPen for that insulin brand.

Levemir

NovoLog

Novolog Mix

One insulin that offers two different kinds of blood sugar control in one shot.



Lorem ipsum dolor sit amet, consectetuer adipiscing elit. Suspendisse ut purus. Suspendisse tristique. Cras et sem at odio porttitor mattis.

Donec dignissim ornare tortor. Donec lectus turpis, tempor id, cursus vitae, eleifend in, risus. Aenean turpis. Mauris ultricies quam malesuada ligula.

Risks and side effects

Duis dapibus neque sed lorem. Duis varius mauris vel augue. Aliquam a massa. Fusce dapibus mi. In hac habitasse plateadictumst. Duis lacus est, consequat ac, mollis eu, posuere vitae, velit. Proin faucibus lectus conque lacus.

- Suspendisse potenti.
- Donec faucibus. Nunc placerat justo et dolor lobortis aliquet.
- Vestibulum suscipit, nunc ut laoreet porttitor, massa nulla ultricies sem

Does my plan cover this?

Savings


Novo Twist Needles

Care & Storage

Prescribing Information

Levemir website

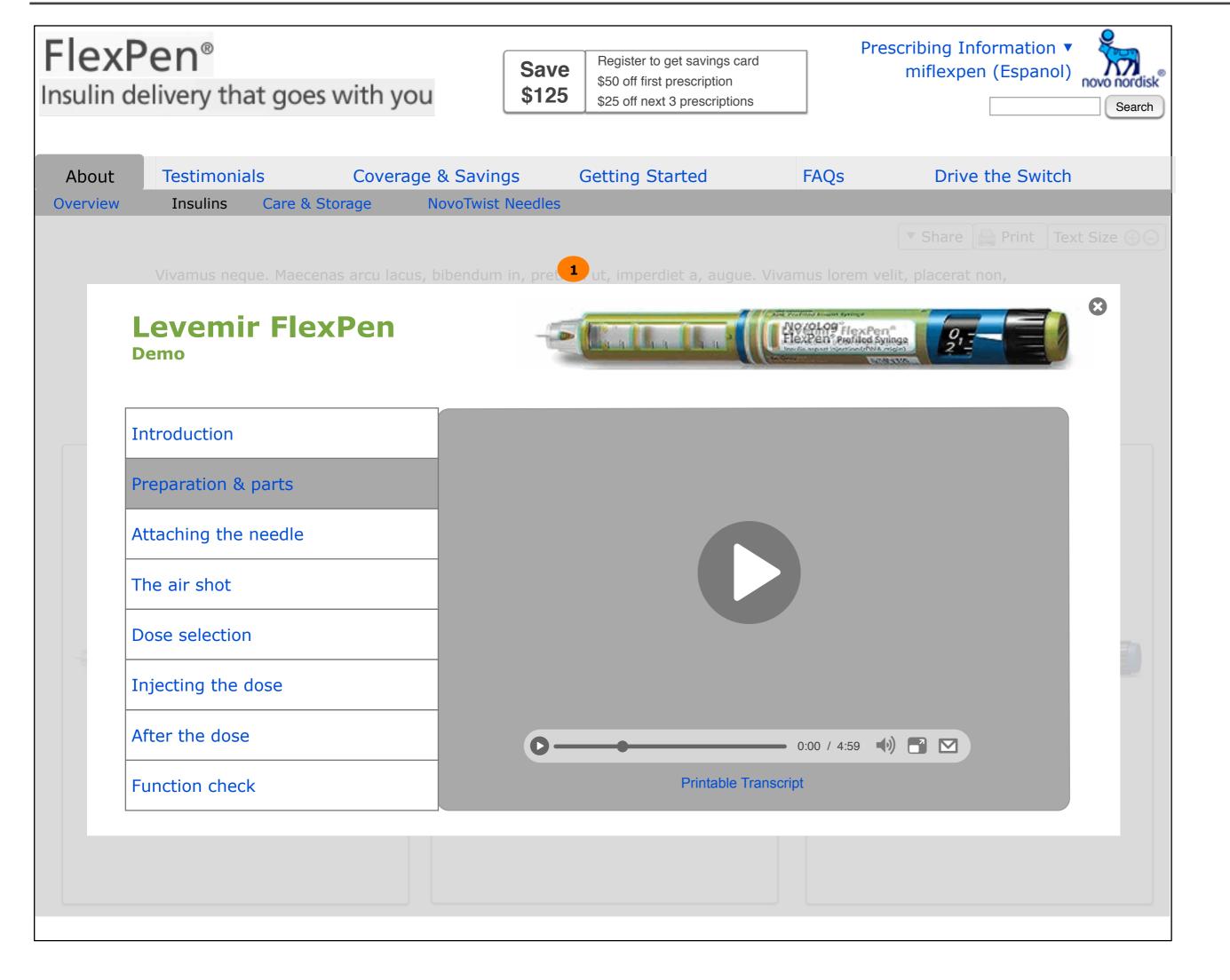




Demos

For Pages:

1.1. Insulins



1) [Insulin brand FlexPen} Demo Videos Overlay

Once the demo has been invoked, an overlay opens and the video begins automatically TBD seconds later.

(There should be separate videos for each insulin brand. The introduction, therefore should be re-written to apply to each specific brand.)

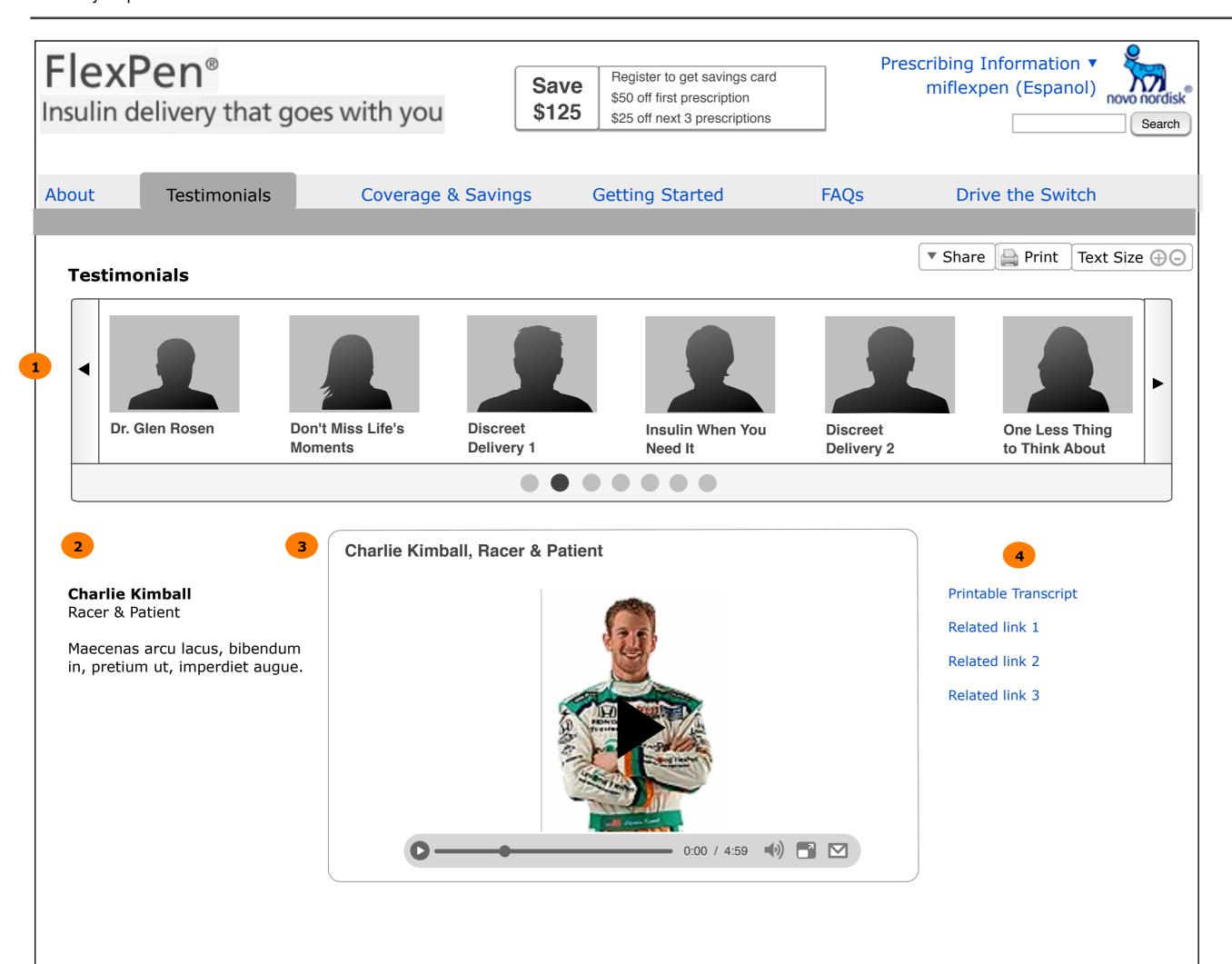
The videos need to be divided into "chapters" (sample shown in wireframe) to divide up the video into smaller, more digestible segments.

The chapters can automatically run in sequence but need to be sepeately controllable by the visitor for re-visiting.

Clicking the X in upper right corner, or anywhere outside the overlay, closes the overlay and the veil/lightbox.

For Pages:

1.1.1 Demo



1) Testimonial Videos Carousel

On click on any of the thumbnails loads the selected video in the video player.

Recommend that each testimonial video have a distinct (and brief) title.

Carousel could also be placed below the active video area.

2) Testimonial Identity & Blurb

3) Active Testimonial

Video player area.

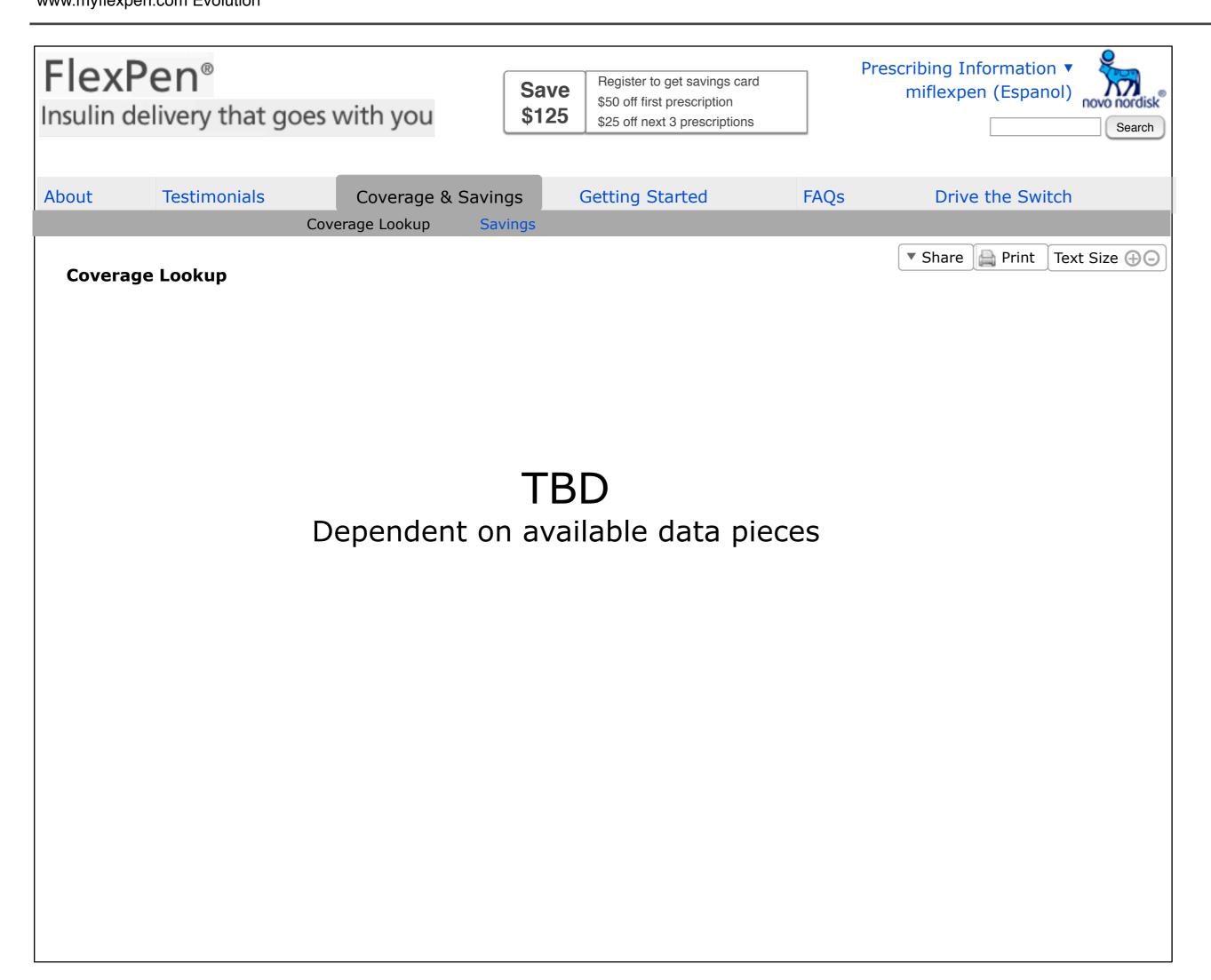
4) Related Links

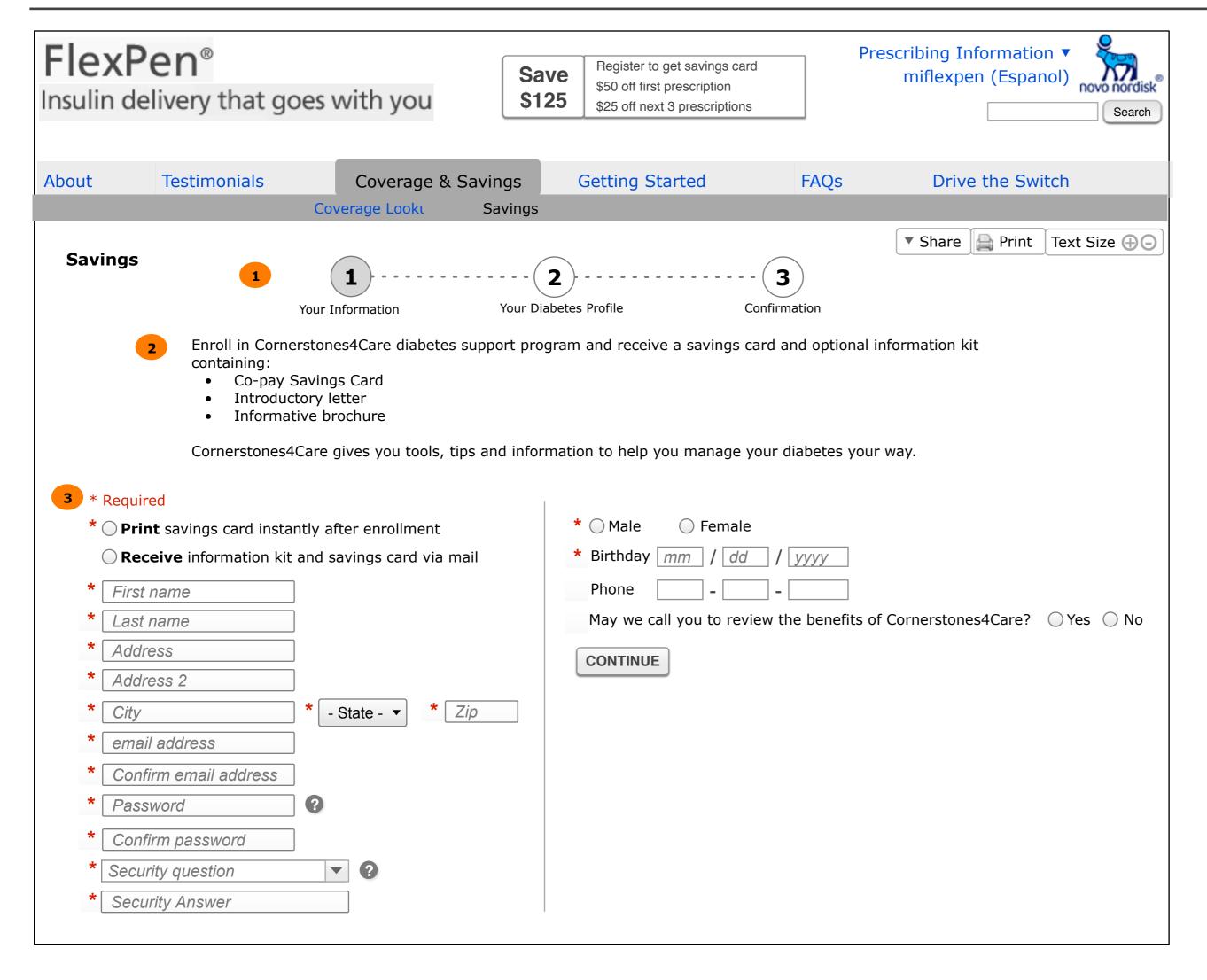
A printable transcript should be available and related links can be placed here to encourage continued exploration

Note: Links must have a "visited" style so that visitors do not inadvertently re-visit pages they have already seen.

For Pages:

2.0 Testimonials





1) Progress Indicator

The long form benefits from breaking it up into steps. This process will make it easier fro a visitor to understand the parts of the form and their oompletion progress.

2) Introductory Copy

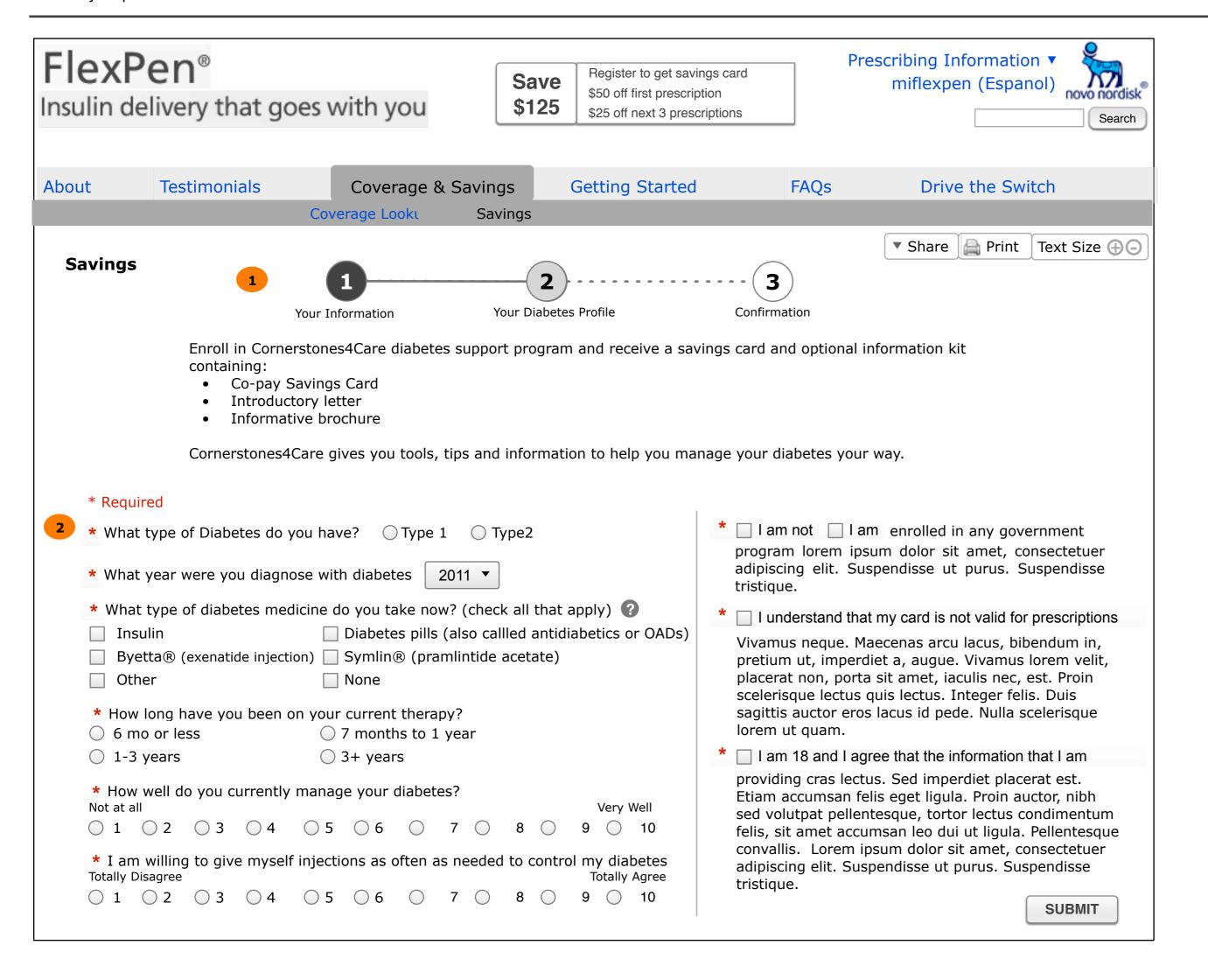
This is sample copy. Copywriting team will supply actual copy but recommend that copy be similar in form and brevity to what is here to make it easy for visitors to read and to understand the purpose of the form.

3) Form Elements

The form has been slightly revised to a) adhere to best practices for form presentation and b) to eliminate redundant information.

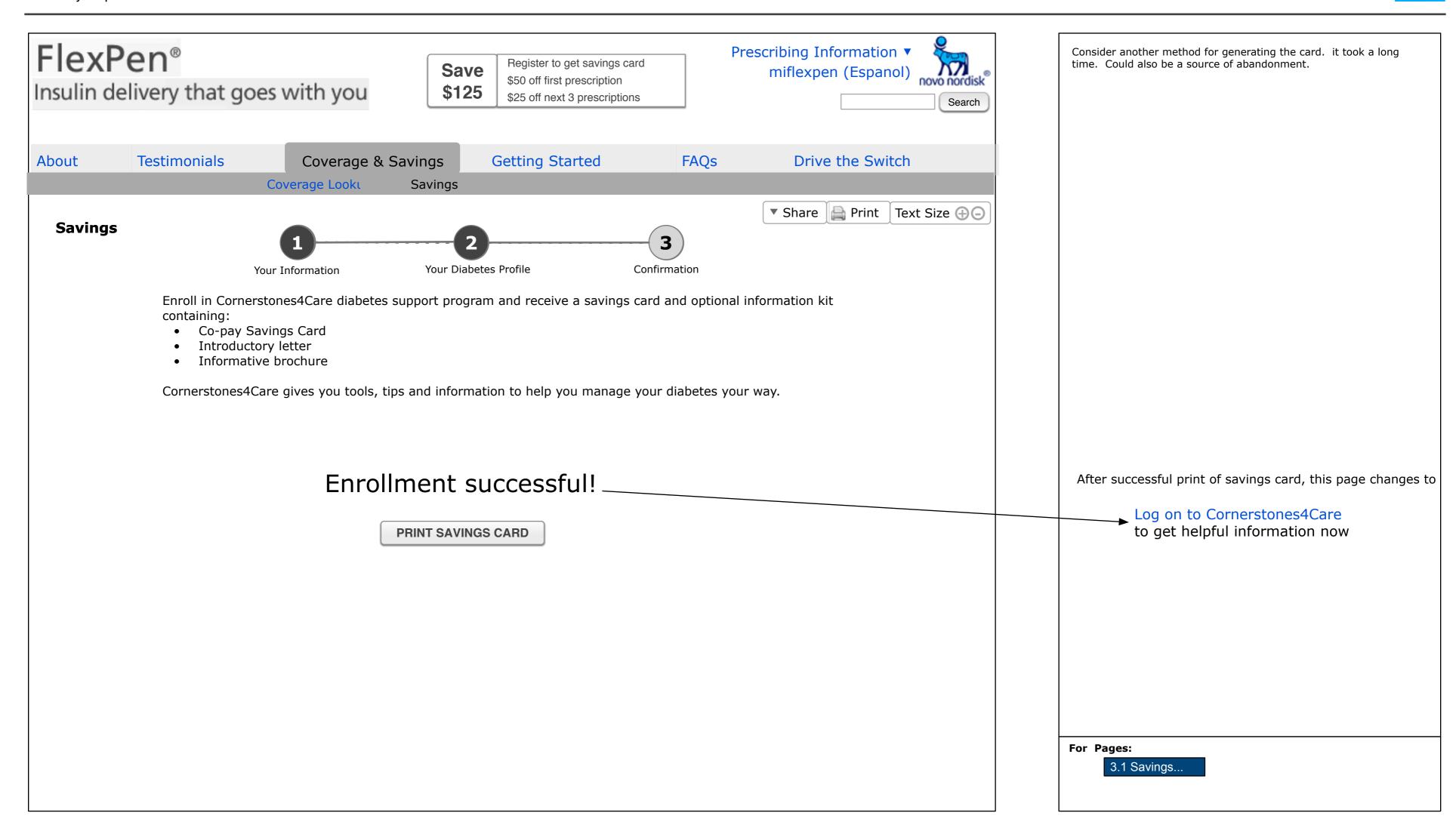
Continue button advances visitor to the next step and the steps have style changes. See following pages.

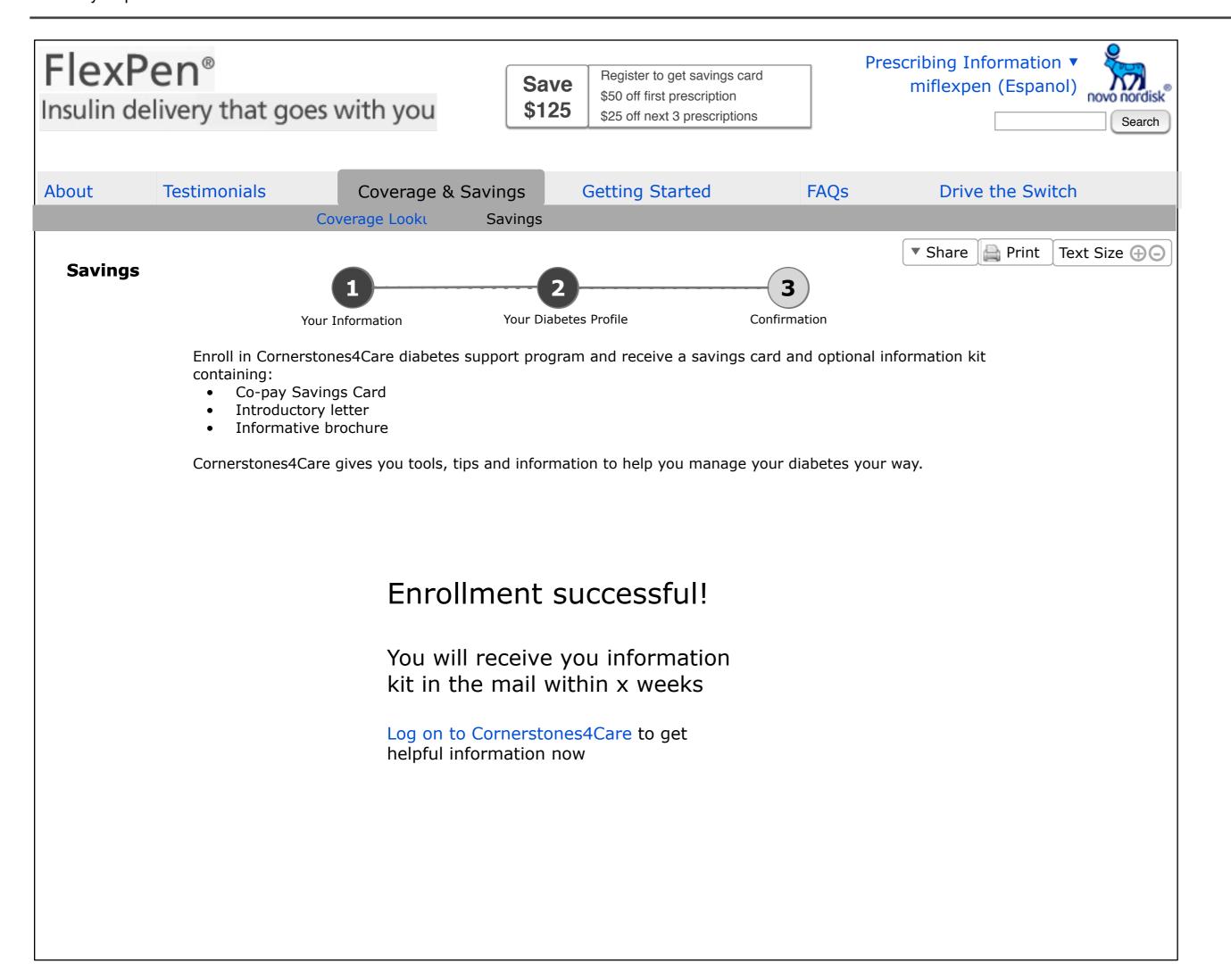
For Pages:



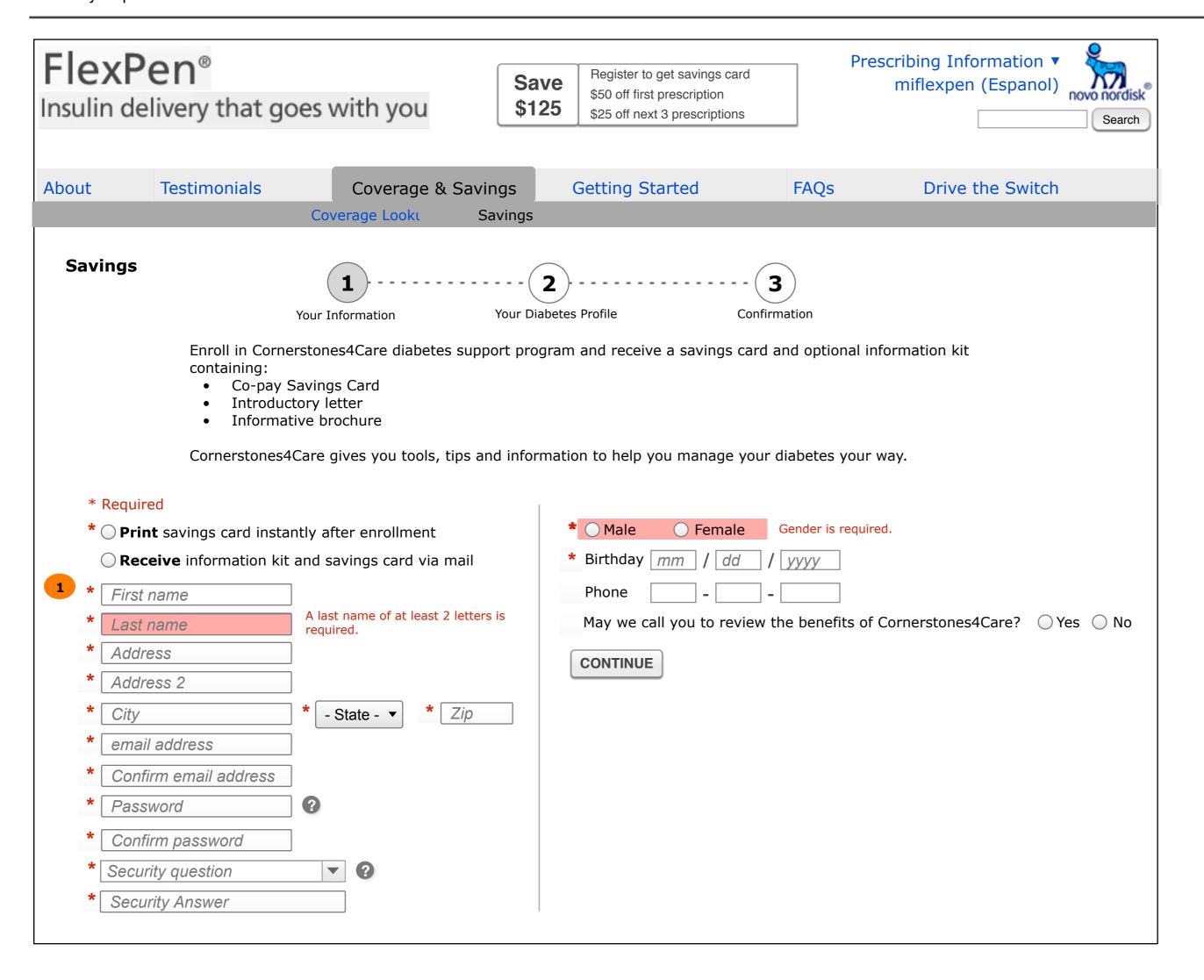
1) Progress Indicator Style changes to indicate progress 3) Form Elements The form has been slightly revised to a) adhere to best practices for form presentation and b) to eliminate redundant information. Submit button submits form. Upon successful validation, either a) the card generation process begins, or b) the confirmation message appears (if visitor ordered the kit).

For Pages:





_



1) Error Treatment

Errors should be indicated by a red colored background in the field (or surrounding the field) as shown in the examples at left.

Error messaging should be in red text in context to the field.

Notes regarding error messaging...

- 1) Always try to incorporate all possible errors in the error messaging. For example: The Last Name field can have several possible errors. It can be left black. It might not have the correct type input (i.e. a number instead of a letter). Or it may not have a sufficient number of characters. The error message shown herein address all three possible errors. Not only is this beneficial from a code and maintenance standpoint but it reduces the likelihood of repeated errors by the visitor.
- 2) Make sure that the messaging is logical to the error. Many of the existing ones have illogical error messages based on the type of error made. Guidance or specifications for each item can be provided under separate cover if need be.

For Pages:



Save \$125

Register to get savings card \$50 off first prescription \$25 off next 3 prescriptions Prescribing Information ▼ miflexpen (Espanol)



About Testimonials Coverage & Savings Getting Started FAQs Drive the Switch

1

FAQs

Tincidunt faucibus curabitur ut elit pellentesque?

Etiam nec sapien. Cras mauris. Maecenas vitae dui quis nisl tincidunt faucibus. Curabitur ut elit. Pellentesque vel lacus vulputate mauris sodales imperdiet

Lorem ipsum dolor sit amet?

Interdum volgus videt, est ubi peccat. Si veteres ita miratur laudatque poetas, ut nihil anteferat, nihil illis comparet, errat. Si quaedam nimis antique, si peraque dure dicere credit eos.

Maecenas vitae dui quis nisl tincidunt interdum volgus videt, est ubi peccat?

Si veteres ita miratur laudatque poetas, ut nihil anteferat, nihil illis comparet, errat. Si quaedam nimis antique, si peraque dure dicere credit eos.Lorem ipsum dolor sit amet consectateur nonummy lorenzino. Interdum volgus videt, est ubi peccat. Si veteres ita miratur laudatque poetas, ut nihil anteferat, nihil illis comparet, errat. Si quaedam nimis antique, si peraque dure dicere credit eos.

Interdum volgus videt, est ubi peccat. si vetere?

Lorem ipsum dolor sit amet consectateur nonummy lorenzino. Interdum volgus videt, est ubi peccat. Si veteres ita miratur laudatque poetas, ut nihil anteferat, nihil illis comparet, errat. Si quaedam nimis antique, si peraque dure dicere credit eos.

Comparet, errat. Si quaedam nimis antique

Lorem ipsum dolor sit amet consectateur nonummy lorenzino. Interdum volgus videt, est ubi peccat. Si veteres ita miratur laudatque poetas, ut nihil anteferat, nihil illis comparet, errat. Si quaedam nimis antique, si peraque dure dicere credit eos.

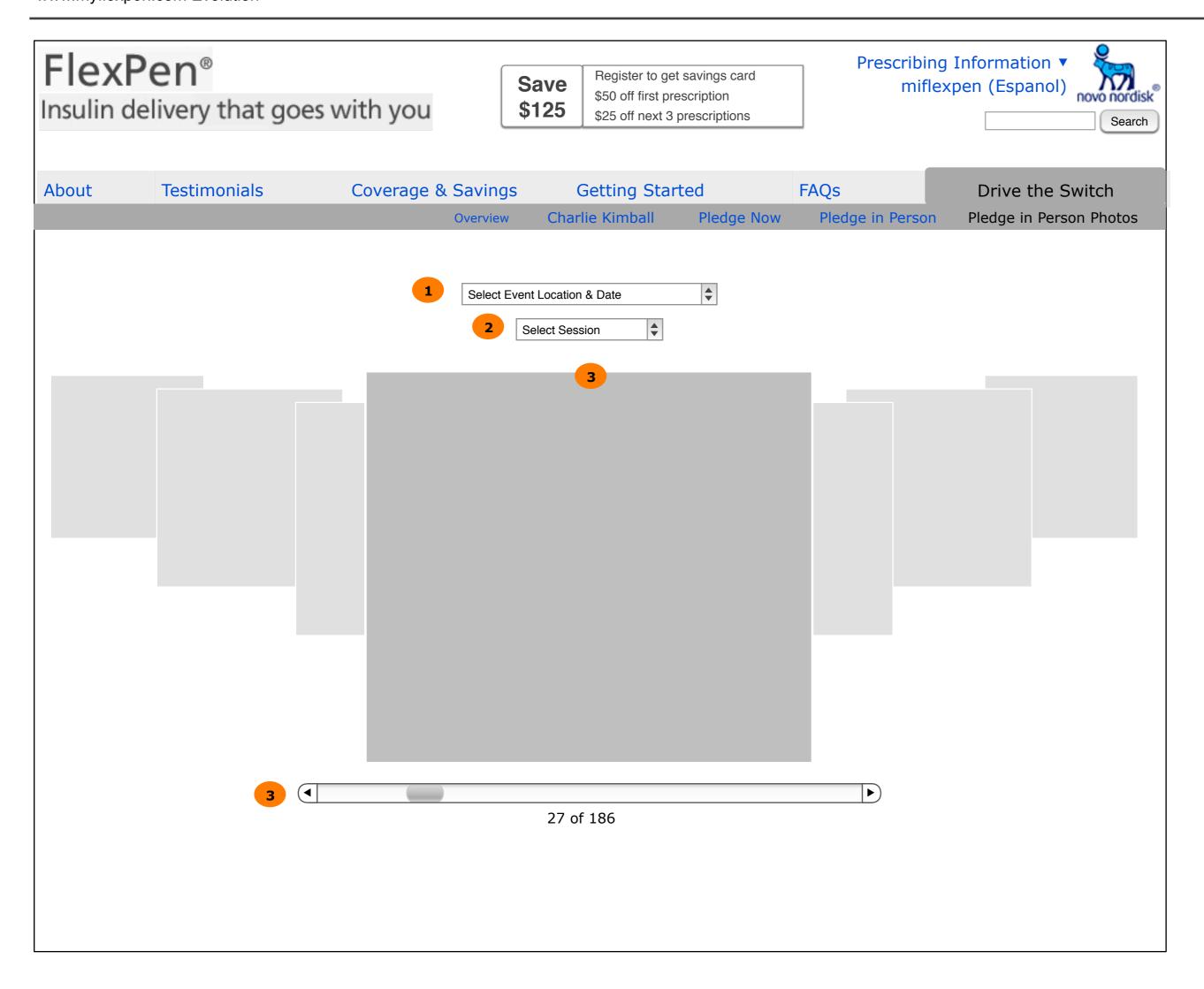
Interdum volgus videt, est ubi peccat. Si veteres ita miratur laudatque poetas, ut nihil anteferat, nihil illis comparet, errat? Si veteres ita miratur laudatque poetas, ut nihil anteferat, nihil illis comparet, errat. Si quaedam nimis antique, si peraque dure dicere credit eos. Lorem ipsum dolor sit amet consectateur nonummy lorenzino. Interdum volgus videt, est ubi peccat. Si veteres ita miratur laudatque poetas, ut nihil anteferat, nihil illis comparet, errat. Si quaedam nimis antique, si peraque dure dicere credit eos.

1) FAQs

Follows the typical FAQs format. Recommend against any open/close mechanisms as they are less efficient for visitors to find information and they prevent the ability to use the browser "Find" feature.

For Pages:

5.0 FAQs



Note: These pages should not be "sandwiched" within an internal scrolling area and an "anchored" footer as is the current presentation. They need to scroll and be framed within the browser in the same manner as all other pages.

1) Location Selector

No need for race car default after location is chosen. Default to the AM session for each event selection. (If a location only had one session, default to that one). Also, (within each location) list the events in reverse chronological order

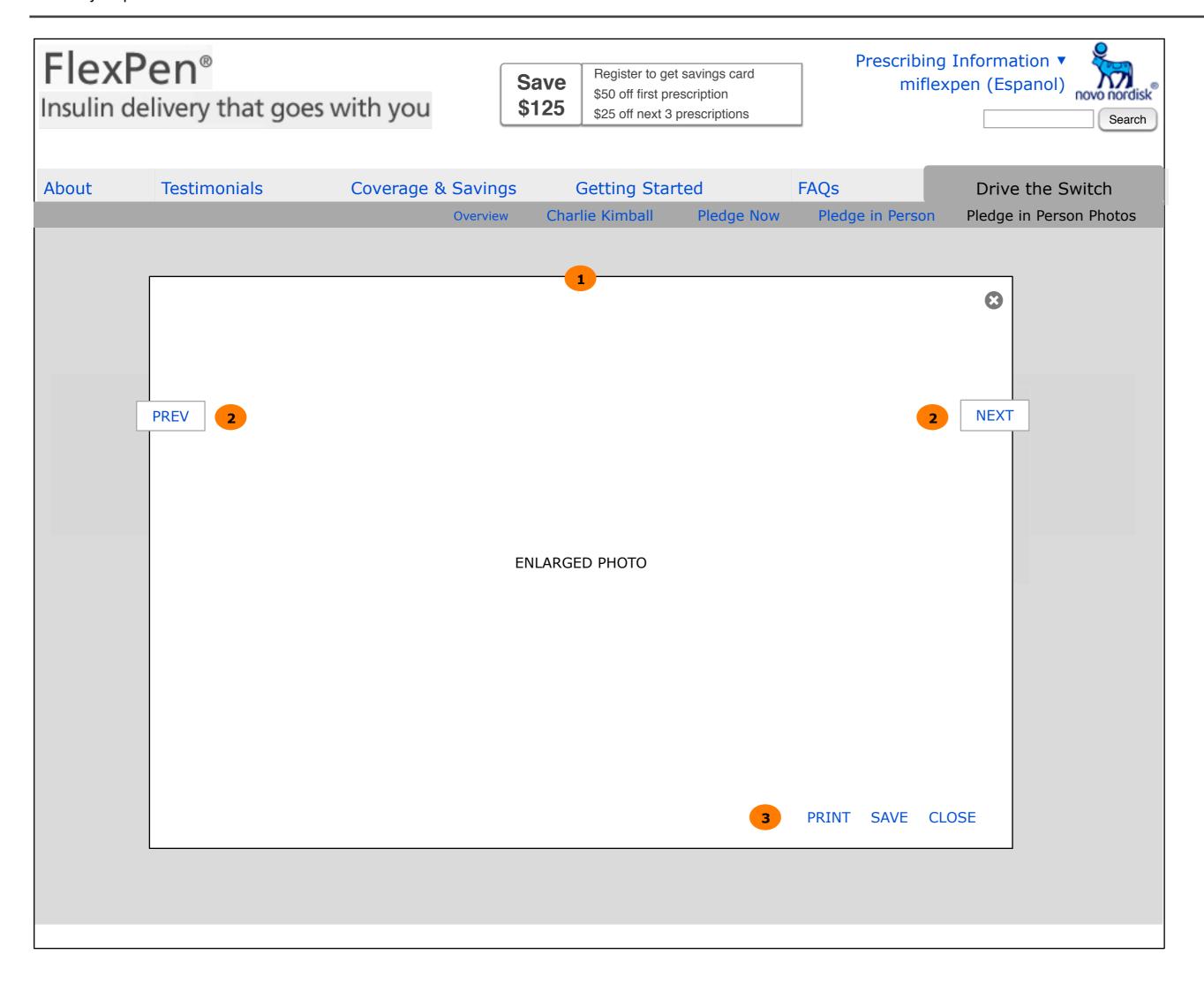
Related note: On the Pledge in Person page, the Upcoming events should be constantly maintained so that dates are always in the future. Also, dates should have the year included so visitors can be certain the dates are upcoming and are not dates from past.

2) Session Selector

For Pages:

3) Carousel Photo Viewer & Controller

The carousel is an improved UX for viewing the photos because the thumbnails on the current site are too small for visitors to identify themselves in the photos. Thus they were forced to use the enlarged photo feature. Photos should be large(r) so visitors can peruse them more easily.



1) Enlarged Photo Overlay

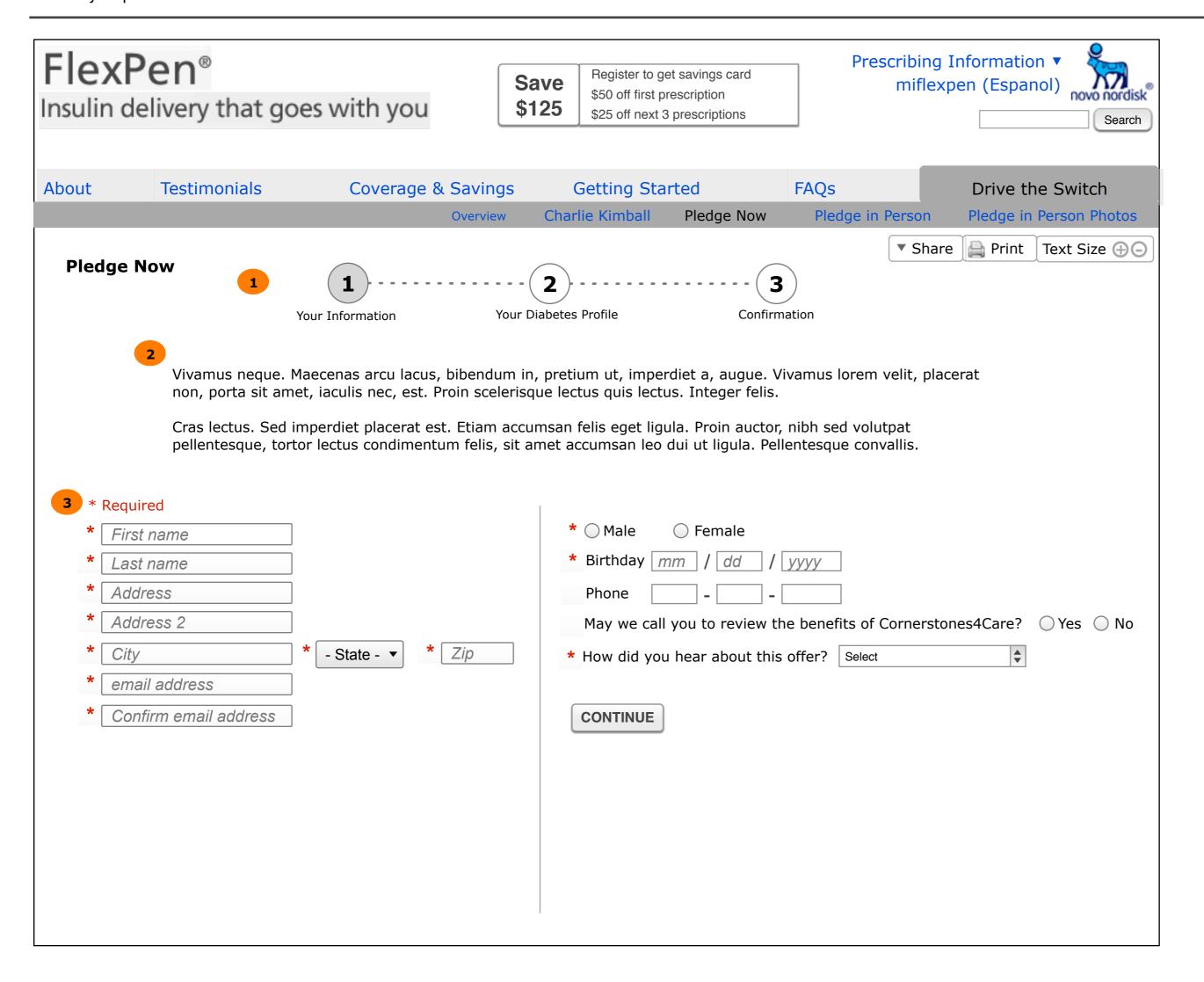
2) Previous & Next Links

These buttons should remain persistent so the visitor does not have to wiggle the cursor over them if browsing through the photos. Clicking anywhere on the photo should advance the the next photo.

2) Action Links

For Pages:

Print invokes the OS print functionality
Save invokes the browser download mechanism
Close closes the overlay and returns the visitor to the carousel.
Clicking on the X in the upper right of the overlay does the same.



1) Progress indicator

Works in the sam manner as for the Savings form.

Body copy

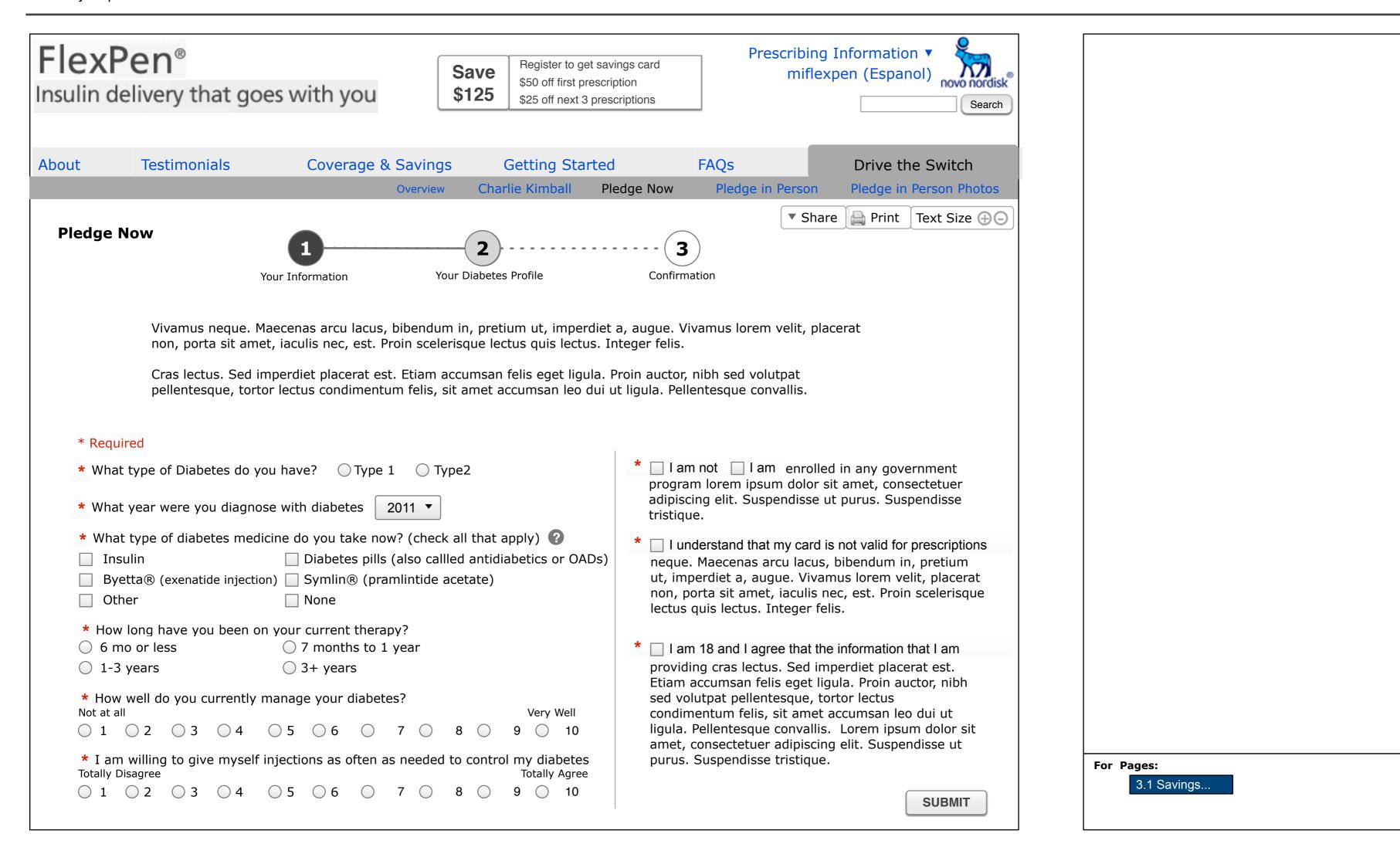
Body copy will be different for this form versus the Savings form.

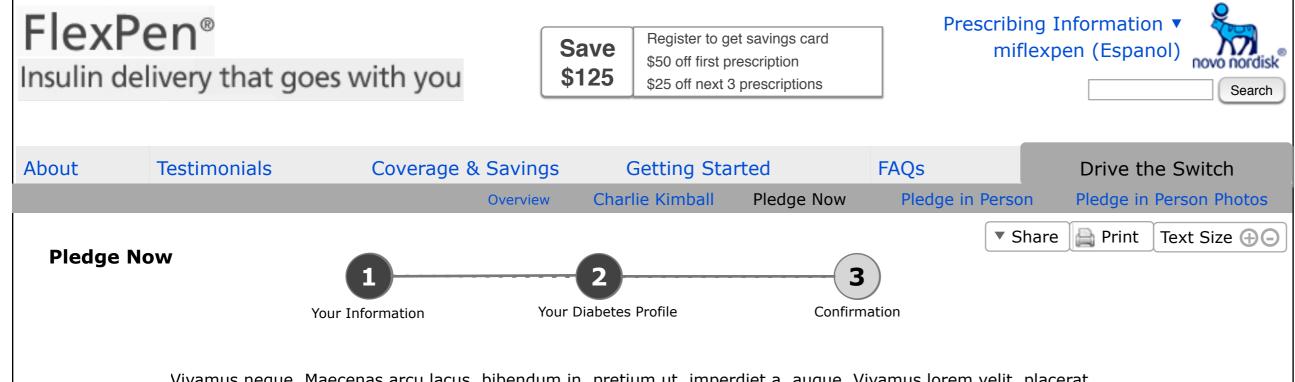
3) Body copy

Form elements are the same as with the Savings form with a few exceptions. Any common form elements should be worded and placed exactly the same as on the Savings form.

Format, language and error treatment should be the sam foe both forms as well.

For Pages:





Vivamus neque. Maecenas arcu lacus, bibendum in, pretium ut, imperdiet a, augue. Vivamus lorem velit, placerat non, porta sit amet, iaculis nec, est. Proin scelerisque lectus quis lectus. Integer felis.

Cras lectus. Sed imperdiet placerat est. Etiam accumsan felis eget ligula. Proin auctor, nibh sed volutpat pellentesque, tortor lectus condimentum felis, sit amet accumsan leo dui ut ligula. Pellentesque convallis.

Pledge Confirmed!

Proin auctor, nibh sed volutpat pellentesque, tortor lectus condimentum felis, sit amet accumsan leo dui ut ligula.

Unsure as to the appropriate language for the confirmation of the successful submission of this form but one should be present. For Pages: 3.1 Savings..



Save \$125

Register to get savings card \$50 off first prescription \$25 off next 3 prescriptions

Prescribing Information ▼ miflexpen (Espanol)



Coverage & Savings **Getting Started** Drive the Switch **Testimonials** FAQs About

Site Map

Level one Item

- Level two item
 - Level three item
- Level two item
- Level two item
 - Level three item

Level one Item

- Level two item
- Level two item
- Level two item
 - Level three item

Level one Item

- Level two item
- Level two item

Level one Item

- Level two item
 - Level three item
- Level two item
- Level two item

1) Site Map Page

This is one customary representation of a site map page. Creative team may explore or utilize other typical layouts.

For Pages:

5.0 FAQs